Industrial Finned Tube Heat Exchanger Coils

INDUSTRIAL HEAT TRANSFER, INC.


R

IHT

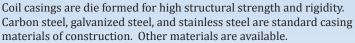
608-452-3103 www.iht-inc.com

300 Old Mill Road Coon Valley WI 54623

The IHT Advantage



Durable Formed Casing:

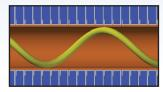




Mechanical Fin-Tube Bond That Lasts:

A permanent fin-tube bond


and high transfer efficiency are both ensured by hydrostatically driving an oversized metal ball through the coil tubes. This expands the tube into the fin collars locking a mechanical bond that will last the life of the coil.



Turbulators:

They are the alternative to multicircuiting of fluid. They cause mixing at lower fluid velocities and enhance the fluid heat transfer coefficient with less than half the pressure drop of half circuited coils.

- Outer and Gas Tight Casings
- High Pressure Designs
- High Temperature Designs
- Ducting Transitions
- Tube Materials Choices
- Fin Material Choices



Permanent Tube Header Joints & High Pressure U-Bends:

Work hardened tubes are rolled or bushed into the headers or

tubesheets. All coils with tube and pipe headers have silver brazed or welded joints. U-bends are designed for permanent union and are die formed to provide a generous brazing collar. High temperature brazing alloys and welding fillers are used to withstand high pressures and corrosion potential.



Continuous Plate Fins:

Our fins are strong continuous plates that do not easily bend and keep the tubes in place. Both flat and wavy type fins are available in 25 different configurations. Many fin materials and thicknesses are available.

Design Codes:



Optional Features:

- Fins with Tube Pitch Pattern Choices
- Paint and Coating Choices
- Custom Designs
- Hydrostatic Testing
- Custom Configurations
- Drain Pans

- Material Certifications
- Turbulators
- Tubesheet Material Choices
- Cleanable Tube Designs
- ASME Code Stamp
- Header Material Choices



Air Tight Casings and Transitions:

IHT also offers leak-proof, air tight casings, including designs with removable coils. Casings are usually made of Galvanized or Stainless sheet metal and keeps gases from either entering or leaving the duct.

Pressure retaining circular duct transitions can either be welded or bolted to the air tight casing. Circular flanged connection points act as easy junctions to existing duct lines.

Coil Applications

CUSTOM DESIGNS FOR ANY APPLICATION

Turbine Inlet Cooling




Waste Heat Recovery





Fan Cooled Units



Motor / Generator Coolers

Transformer Oil Coolers

Intercoolers & Aftercoolers



Marine Environments



Military Specification





Steam Coils



AND MORE...

- Ovens, Dryers, and Furnaces
- Food Processing
- Pulp & Paper Manufacturing
- Standard OEM Designs

• Copper

Stainless Steel

• 90/10 Cupro-Nickel

Carbon Steel

Typical materials of construction include:

FINS:

- Aluminum
- Copper
- Stainless Steel
- Carbon Steel

TUBING:

- Aluminum
- Inconel
 - Admiralty

Other materials and applications are available.



INDUSTRIAL HEAT TRANSFER, INC.

608-452-3103 www.iht-inc.com

300 Old Mill Road Coon Valley WI 54623







Contact IHT with your design requirements at:

sales@iht-inc.com



Design You Can Count On...







Experience You Can Trust...



Industrial Heat Transfer, Inc.





PHONE:608-452-3103FAX:608-452-3429

EMAIL: WEB: sales@iht-inc.com www.iht-inc.com